

WIRE TO BOARD CONNECTORS

.118" [3.00] & .165" [4.20] CENTERLINES

DMX SERIES

INTRODUCTION:

Adam Tech DMH & DMF Series Power Connectors consist of a receptacle and plug set in a variety of single and multiple row configurations with 165" centerlines. They are manufactured of Nylon 6/6 with a flammability rating of UL94V-2 or UL94V-0. This series is designed as a mated set with a PCB mounted header and a wire mounted socket which securely latches to header when mated. Our specially designed bodies provide polarization to eliminate mismating and our latching system resists heavy vibration. PCB mounted headers have molded pegs which align and brace the PCB tails for trouble free assembly and use.

FEATURES:

High current rating
Polarized and Positive locking
Vibration resistant
Compatible with Wide Range of wires
Industry standard compatible

SPECIFICATIONS:

Material:

Insulator: Nylon 66, rated UL94V-2 Insulator Color: Natural or Black Contacts: Brass, tin plated

Electrical:

Operating voltage: 300V AC / DC max.

Current Rating: 5 Amps max Insulation resistance: 1000 M Ω min.

Dielectric withstanding voltage: 1500V AC for 1 minute

Temperature Rating:

Operating temperature: -25°C to +85°C

PACKAGING:

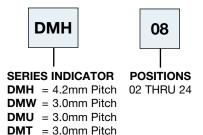
Anti-ESD plastic bags

SAFETY AGENCY APPROVALS:

UL Recognized & CSA Certified, File no. E224053

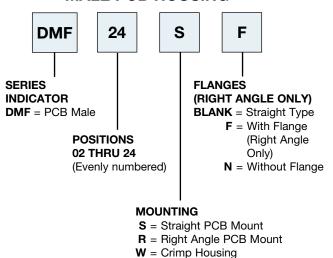


ORDERING INFORMATION FEMALE WIRE HOUSING



ORDERING INFORMATION MALE PCB HOUSING

DML = 3.0mm Pitch



OPTIONS:

Add designator(s) to end of part number **P** = PCB Peg



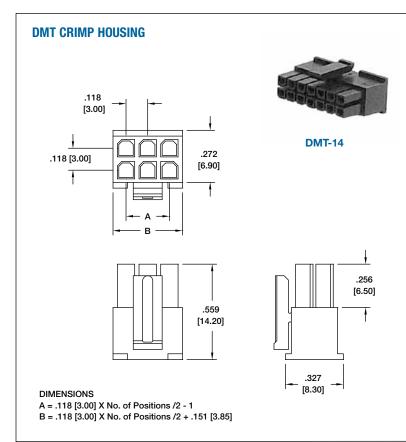


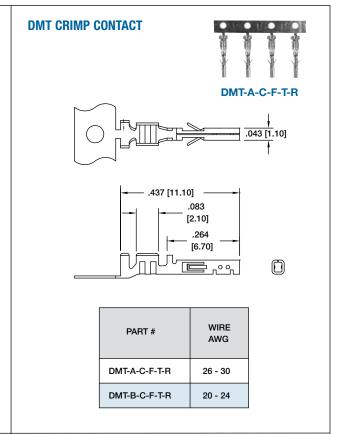


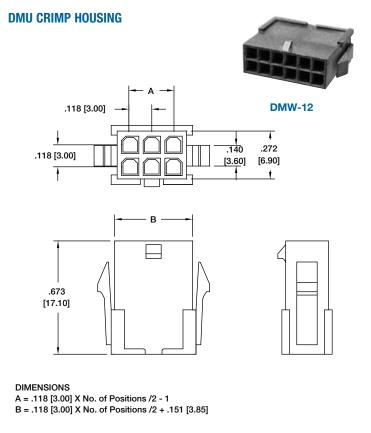
WIRE TO BOARD CONNECTORS

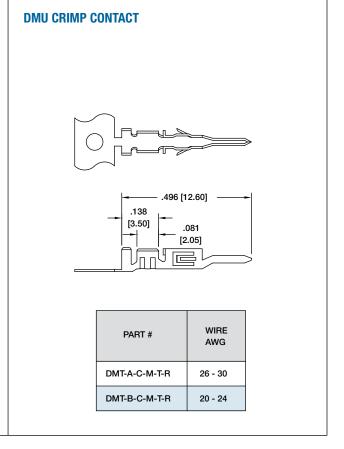
.118" [3.00] & .165" [4.20] CENTERLINES

DMX SERIES







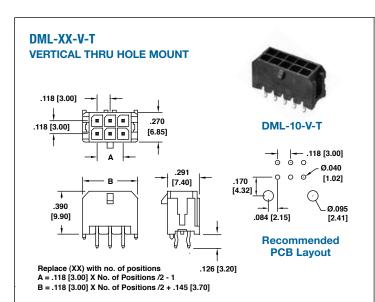


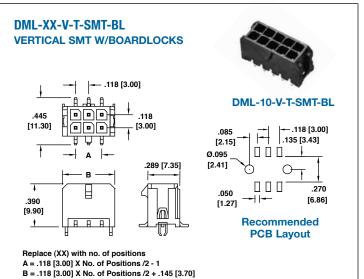


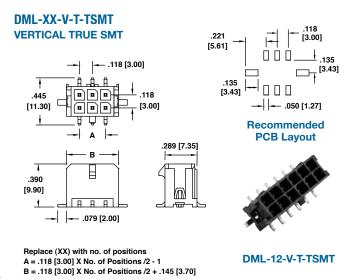
ADVANCED INTERCONNECT PRODUCTS AND SYSTEMS

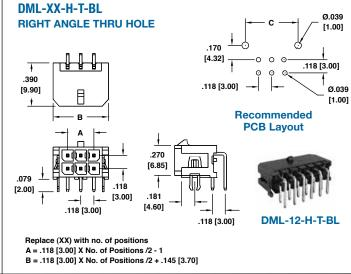
WIRE TO BOARD CONNECTORS

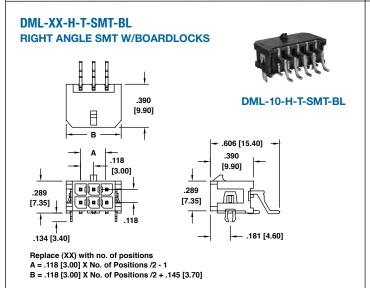
.118" [3.00] CENTERLINES DMX SERIES

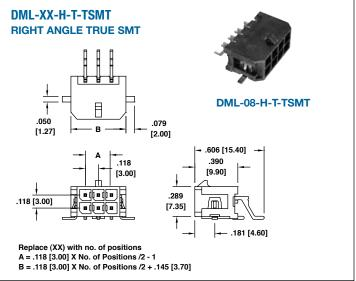








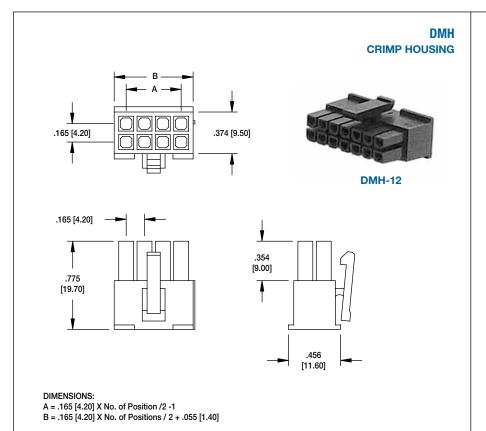


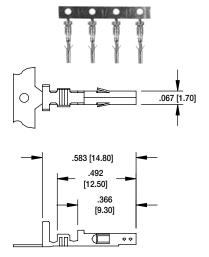




WIRE TO BOARD CONNECTORS

.165" [4.20] CENTERLINES DMX SERIES





DMH CRIMP CONTACT

PART #	WIRE AWG
DMH-A-C-F-R	22 ~ 24
DMH-B-C-F-R	18 ~ 22
DMH-C-C-F-R	16 ~ 18

